

### Is Now Part of



# ON Semiconductor®

To learn more about ON Semiconductor, please visit our website at <a href="https://www.onsemi.com">www.onsemi.com</a>

ON Semiconductor and the ON Semiconductor logo are trademarks of Semiconductor Components Industries, LLC dba ON Semiconductor or its subsidiaries in the United States and/or other countries. ON Semiconductor owns the rights to a number of patents, trademarks, copyrights, trade secrets, and other intellectual property. A listing of ON Semiconductor's product/patent coverage may be accessed at www.onsemi.com/site/pdf/Patent-Marking.pdf. ON Semiconductor reserves the right to make changes without further notice to any products herein. ON Semiconductor makes no warranty, representation or guarantee regarding the suitability of its products for any particular purpose, nor does ON Semiconductor assume any liability arising out of the application or use of any product or circuit, and specifically disclaims any and all liability, including without limitation special, consequential or incidental damages. Buyer is responsible for its products and applications using ON Semiconductor products, including compliance with all laws, regulations and safety requirements or standards, regardless of any support or applications information provided by ON Semiconductor. "Typical" parameters which may be provided in ON Semiconductor data sheets and/or specifications can and do vary in different applications and actual performance may vary over time. All operating parameters, including "Typicals" must be validated for each customer application by customer's technical experts. ON Semiconductor does not convey any license under its patent rights nor the rights of others. ON Semiconductor products are not designed, intended, or authorized for use as a critical component in life support systems or any EDA Class 3 medical devices with a same or similar classification in a foreign jurisdiction or any devices intended for implantation in the human body. Should Buyer purchase or use ON Semiconductor products for any such unintended or unauthorized application, Buyer shall indemnify and hold ON Semiconductor and its officers, employees, emplo



June 2013

# **FJD5553**

# **NPN Silicon Transistor**

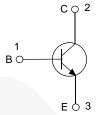
#### **Features**

- · Fast Speed Switching
- · Wide Safe Operating Area
- · High Voltage Capability

### **Application**

- · Electronic Ballast
- · Switch Mode Power Supplies





## **Ordering Information**

Part Number	Marking	Package	Packing Method
FJD5553TM	J5553	D-PAK	Tape and Reel

### **Absolute Maximum Ratings**

Stresses exceeding the absolute maximum ratings may damage the device. The device may not function or be operable above the recommended operating conditions and stressing the parts to these levels is not recommended. In addition, extended exposure to stresses above the recommended operating conditions may affect device reliability. The absolute maximum ratings are stress ratings only. Values are at  $T_A = 25^{\circ}\text{C}$  unless otherwise noted.

Symbol	Parameter	Value	Units
BV <sub>CBO</sub>	Collector-Base Voltage	1050	V
BV <sub>CEO</sub>	Collector-Emitter Voltage	400	V
BV <sub>EBO</sub>	Emitter-Base Voltage	14	V
I <sub>C</sub>	Collector Current (DC)	3	Α
I <sub>CP</sub>	Collector Current (Pulse)	6	Α
I <sub>B</sub>	Base Current (DC)	1	Α
I <sub>BP</sub>	Base Current (Pulse)	2	Α
T <sub>J</sub>	Junction Temperature	150	°C
T <sub>STG</sub>	Storage Junction Temperature Range	- 55 to +150	°C

### **Thermal Characteristics**

Values are at T<sub>A</sub> = 25°C unless otherwise noted.

Symbol	Parameter		Value	Units
P <sub>D</sub>	Total Device Dissipation T <sub>A</sub>	= 25°C	1.25	W
$R_{\theta ja}^{(1)}$	Thermal Resistance, Junction to Ambient		100	°C/W

1

#### Note:

1.  $R_{\theta ja}$  test board and fixture under natural convection; JESD51-3 recommended thermal test board.

## Electrical Characteristics(2)

Values are at  $T_A = 25$ °C unless otherwise noted.

Symbol	Parameter	Conditions	Min.	Тур.	Max	Units
BV <sub>CBO</sub>	Collector-Base Breakdown Voltage	$I_C = 500  \mu A, I_E = 0$	1050			٧
BV <sub>CEO</sub>	Collector-Emitter Breakdown Voltage	$I_C = 5 \text{ mA}, I_B = 0$	400			V
BV <sub>EBO</sub>	Emitter-Base Breakdown Voltage	$I_E = 500 \mu\text{A},  I_C = 0$	14			V
L	DC Current Gain	$V_{CE} = 5 \text{ V}, I_{C} = 10 \text{ mA}$	10			
h <sub>FE</sub>		$V_{CE} = 3 \text{ V, } I_{C} = 0.4 \text{ A}$	30		60	
V <sub>CE</sub> (sat)	Collector-Emitter Saturation Voltage	I <sub>C</sub> = 1 A, I <sub>B</sub> = 0.2 A		0.23	0.50	V
V <sub>BE</sub> (sat)	Base-Emitter Saturation Voltage	I <sub>C</sub> = 1 A, I <sub>B</sub> = 0.2 A			1.2	V
C <sub>ob</sub>	Output Capacitance	V <sub>CB</sub> = 10 V, f = 1 MHz		45		pF
t <sub>ON</sub>	Turn-On Time	$V_{CC} = 125 \text{ V}, I_{C} = 0.5 \text{ A},$ $I_{B1} = 45 \text{ mA}, I_{B2} = 0.5 \text{ A},$ $R_{L} = 250 \Omega$			1.0	μs
t <sub>STG</sub>	Storage Time				1.2	μs
t <sub>F</sub>	Fall Time			0.3		μs
t <sub>ON</sub>	Turn-On Time	$V_{CC} = 250 \text{ V}, I_{C} = 2.5 \text{ A},$ $I_{B1} = 0.5 \text{ A}, I_{B2} = 1.0 \text{ A},$ $R_{L} = 100 \Omega$			2.0	μs
t <sub>STG</sub>					2.5	μs
t <sub>F</sub>	Fall Time				0.3	μs
EAS	Avalanche Energy	L = 2 mH	3.5			mJ

#### Note:

2. Pulse test: pulse width  $\leq$  300  $\mu$ s, duty cycle  $\leq$  2%.

## **Typical Performance Characteristics**

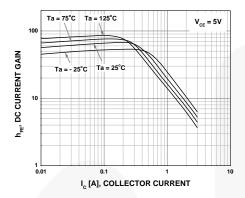


Figure 1. DC Current Gain

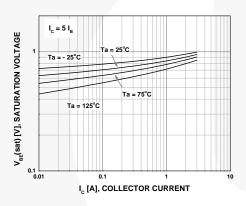


Figure 3. Saturation Voltage

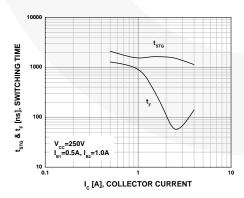


Figure 5. Resistive Load Switching

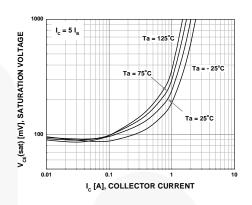


Figure 2. Saturation Voltage

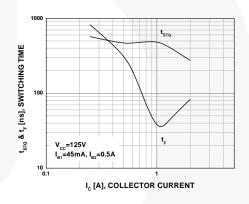


Figure 4. Resistive Load Switching

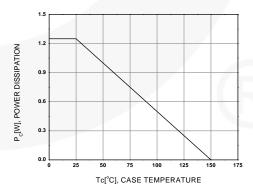


Figure 6. Power Derating



ON Semiconductor and in are trademarks of Semiconductor Components Industries, LLC dba ON Semiconductor or its subsidiaries in the United States and/or other countries. ON Semiconductor owns the rights to a number of patents, trademarks, copyrights, trade secrets, and other intellectual property. A listing of ON Semiconductor's product/patent coverage may be accessed at <a href="www.onsemi.com/site/pdt/Patent-Marking.pdf">www.onsemi.com/site/pdt/Patent-Marking.pdf</a>. ON Semiconductor reserves the right to make changes without further notice to any products herein. ON Semiconductor and see any inability arising out of the application or use of any product or circuit, and specifically disclaims any and all liability, including without limitation special, consequential or incidental damages. Buyer is responsible for its products and applications using ON Semiconductor products, including compliance with all laws, regulations and safety requirements or standards, regardless of any support or applications information provided by ON Semiconductor. "Typical" parameters which may be provided in ON Semiconductor data sheets and/or specifications can and do vary in different applications and actual performance may vary over time. All operating parameters, including "Typicals" must be validated for each customer application by customer's technical experts. ON Semiconductor does not convey any license under its patent rights nor the rights of others. ON Semiconductor products are not designed, intended, or authorized for use as a critical component in life support systems or any FDA Class 3 medical devices or medical devices with a same or similar classification in a foreign jurisdiction or any devices intended for implantation in the human body. Should Buyer purchase or use ON Semiconductor products for any such unintended or unauthorized application, Buyer shall indemnify and hold ON Semiconductor and its officers, employees, subsidiaries, affiliates, and distributors harmless against all claims, costs, damages, and ex

#### **PUBLICATION ORDERING INFORMATION**

#### LITERATURE FULFILLMENT:

Literature Distribution Center for ON Semiconductor 19521 E. 32nd Pkwy, Aurora, Colorado 80011 USA Phone: 303-675-2175 or 800-344-3860 Toll Free USA/Canada Fax: 303-675-2176 or 800-344-3867 Toll Free USA/Canada Email: orderlit@onsemi.com N. American Technical Support: 800–282–9855 Toll Free USA/Canada
Europe, Middle East and Africa Technical Support: Phone: 421 33 790 2910
Japan Customer Focus Center
Phone: 81–3–5817–1050

ON Semiconductor Website: www.onsemi.com

Order Literature: http://www.onsemi.com/orderlit

For additional information, please contact your local Sales Representative